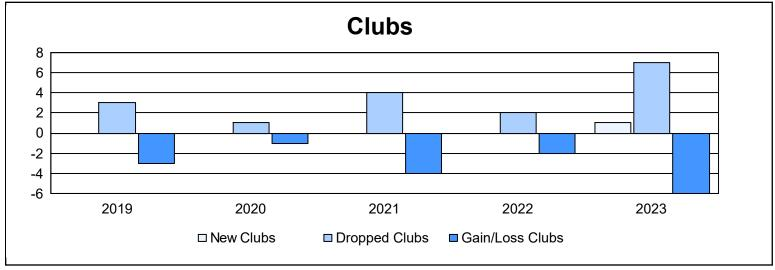
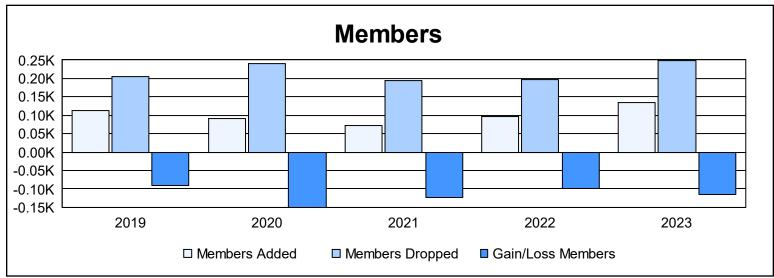
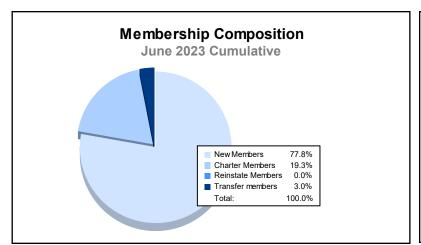
District 330 C

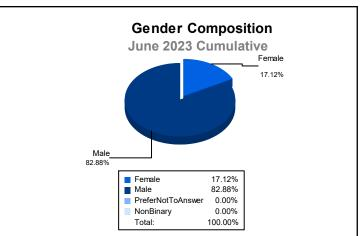
As of June 2023 Cumulative

Year	New Clubs	Dropped Clubs	Gain/ Loss Clubs	New Members	Charter Members	Reinstate Members	Transfer Members	Total Member Added	Total Members Dropped	Gain/ Loss Members
2018-2019	0	3	-3	106	0	4	3	113	204	-91
2019-2020	0	1	-1	82	0	4	4	90	240	-150
2020-2021	0	4	-4	64	0	4	4	72	195	-123
2021-2022	0	2	-2	80	2	7	8	97	196	-99
2022-2023	1	7	-6	105	26	0	4	135	249	-114
Average	0	3	-3	87	6	4	5	101	217	-115









MBR0065 Page 2 of 2 5/10/2024 0:27:26PM